### **Appendix 1 - 2749**

# **Home Page** Search, Expand All, Contract All, Expand Data, Clear Summary Title Description **Details** Circulation Authorisation **Action** Search, Expand All, Contract All, Expand Data, Clear Resume Date Action Raised from - to Return by date from - to Action Collar/Warrant number, Station code, Surname, Forename Allocation status, Date/Time from - to Collar/Warrant number, Station code, Surname, Forename Type, Date/Time, from - to **Details Search Nominal** Search, Expand All, Contract All, Expand Data, Clear Surname Title **Forenames**

Date of birth from - to Age from - to
Sex
Search names and forenames
Sounds like search for names
Batch search, Review, History
Nationality
Occupation
ID Documents
<u>Photographs</u>
Search, Expand All, Contract All, Expand Data, Clear
Summary
Subject
Exhibit ref no.
<u>Address</u>
Search, Expand All, Contract All, Expand Data, Clear
Name of premises
Building/House number
Flat number
Street
Description
District, Town
County, Postcode, Country, Foreign Postcode, Zip Code
Grid reference, Type, Sub Type
OCU/BCU/Division/Borough
Ward

<u>Organisation</u>
Search, Expand All, Contract All, Expand Data, Clear
Summary
Name
Description
Free text
Companies
Search, Expand All, Contract All, Expand Data, Clear
Summary
Company name
Description
Communications
Search, Expand All, Contract All, Expand Data, Clear
Summary
Free text
Find Categories
Search, Expand All, Contract All, Expand Data, Clear
Summary
Title
Description

#### **Find Events**

Search, Expand All, Contract All, Expand Data, Clear

Summary

Event type, Title

Description

Start Date/Time from - to End Date/Time from - to,

#### <u>Aircraft</u>

Search, Expand All, Contract All, Expand Data, Clear

CA Registration, Type

Make,

based at Town, Based at

#### **Boats/Vessels**

Search, Expand All, Contract All, Expand Data, Clear

Registration Number, Name, Call sign

Type, based at

Length - from to - metres

Registered at, Flag nationality

#### **Vehicles**

Search, Expand All, Contract All, Expand Data, Clear

Summary

Registration no., make, other ID/Marker

Model, Colours, Body type

Description.

**Batch Search** 

#### **Find Exhibit**

Search, Expand All, Contract All, Expand Data, Clear

Summary

Exhibit Reference No.

**Label Description** 

#### **Find Statement**

Search, Expand All, Contract All, Expand Data, Clear

Summary

Date & Time Taken from - to

Where Taken

Name of Provider

Name of Taker

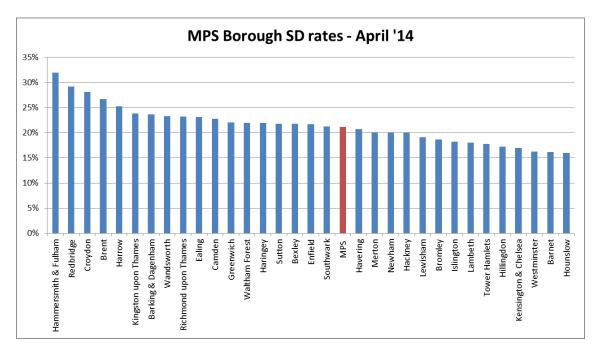
Provider details

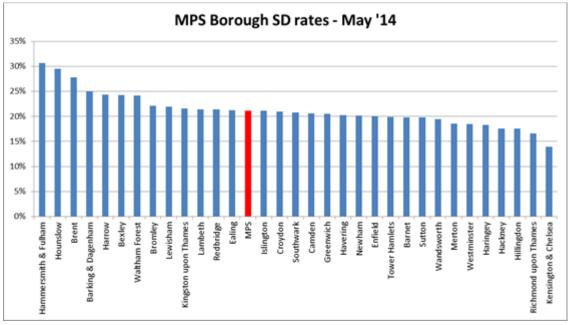
Supporter details

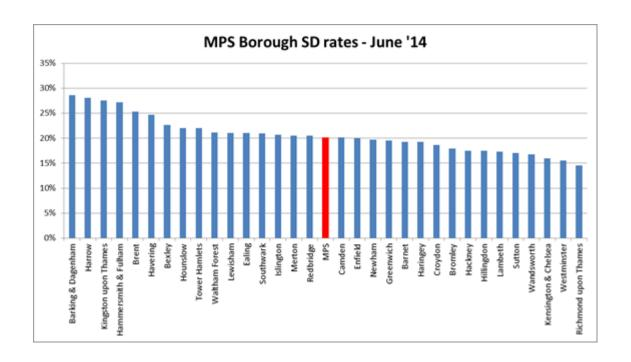
I Grades						
Apr-14	May-14			Jun-14		
Bocu	S/L	Bocu	S/L	Bocu	S/L	
Wandsworth	96.9%	Wandsworth	96.2%	Newham	95.5%	
Southwark	96.4%	Southwark	95.7%	Southwark	95.2%	
Haringey	96.2%	Croydon	95.7%	Kensington & Chelsea	95.0%	
Kensington & Chelsea	96.1%	Sutton	95.3%	Sutton	94.7%	
Fulham & Hammersmith	95.9%	Tower Hamlets	95.1%	Wandsworth	94.5%	
Harrow	95.8%	Haringey	95.0%	Tower Hamlets	94.3%	
Camden	95.7%	Newham	95.0%	Croydon	94.3%	
Sutton	95.5%	Kensington & Chelsea	95.0%	Harrow	93.9%	
Barking	95.4%	Lambeth	94.7%	Fulham & Hammersmith	93.8%	
Croydon	95.3%	Fulham & Hammersmith	94.7%	Haringey	93.5%	
Newham	95.3%	Camden	94.5%	Kingston	93.5%	
Islington	95.3%	Westminster	94.4%	Barking	93.4%	
Merton	95.1%	Islington	94.3%	Camden	93.3%	
Tower Hamlets	94.8%	Redbridge	94.2%	Westminster	93.2%	
Lewisham	94.5%	Barking	94.0%	Islington	93.1%	
Westminster	94.1%	Greenwich	93.6%	Redbridge	93.1%	
Redbridge	94.1%	Harrow	93.5%	Richmond	92.6%	
Hackney	94.1%	Richmond	93.4%	Greenwich	92.5%	
Kingston	94.0%	Kingston	93.4%	Bexley	92.3%	
Ealing	93.9%	Lewisham	93.1%	Waltham Forest	91.9%	
Bexley	93.7%	Hackney	92.9%	Lambeth	91.5%	
Richmond	93.4%	Merton	92.5%	Merton	91.1%	
Waltham Forest	93.3%	Ealing	92.0%	Lewisham	91.0%	
Lambeth	93.3%	Enfield	91.8%	Hackney	91.0%	
Enfield	93.0%	Waltham Forest	91.7%	Havering	90.9%	
Bromley	92.8%	Hounslow	91.5%	Enfield	90.9%	
Greenwich	92.7%	Bromley	91.4%	Ealing	89.5%	
Havering	92.2%	Bexley	90.6%	Barnet	89.1%	
Brent 91.6		Brent	90.6%	Brent	88.9%	
Hounslow	91.3%	Havering	90.1%	Bromley	88.3%	
Barnet	90.9%	Barnet	88.6%	Hillingdon	87.7%	
Hillingdon	87.6%	Hillingdon	87.3%	Hounslow	86.6%	

S Grades						
Apr-14		May-14		Jun-14		
Bocu	S/L	Bocu	S/L	Bocu	S/L	
Wandsworth	97.5%	Croydon	95.3%	Croydon	94.0%	
Kingston	96.0%	Newham	94.9%	Harrow	93.5%	
Croydon	95.9%	Wandsworth	94.7%	Kensington & Chelsea	93.1%	
Southwark	95.2%	Kingston	94.1%	Wandsworth	92.9%	
Harrow	94.8%	Southwark	93.7%	Sutton	92.6%	
Kensington & Chelsea	93.9%	Harrow	93.3%	Camden	92.1%	
Fulham & Hammersmith	93.8%	Lewisham	93.1%	Newham	92.0%	
Camden	93.7%	Richmond	93.1%	Kingston	91.6%	
Bromley	93.5%	Sutton	92.4%	Southwark	91.6%	
Merton	93.0%	Redbridge	92.2%	Bexley	90.7%	
Lewisham	93.0%	Haringey	92.1%	Fulham & Hammersmith	90.0%	
Richmond	92.9%	Camden	92.0%	Bromley	89.9%	
Redbridge	92.8%	Bromley	92.0%	Greenwich	89.7%	
Haringey	92.7%	Greenwich	91.8%	Lewisham	89.0%	
Barking	92.3%	Fulham & Hammersmith	91.6%	Richmond	88.8%	
Tower Hamlets	92.2%	Enfield	91.3%	Tower Hamlets	88.4%	
Sutton 92.		Hounslow	91.1%	Havering	88.4%	
Newham	92.0%	Barking	90.8%	Enfield	88.0%	
Greenwich	91.8%	Kensington & Chelsea	90.6%	Waltham Forest	87.8%	
Enfield	91.8%	Lambeth	90.3%	Redbridge	87.7%	
Hounslow	91.7%	Brent	90.2%	Merton	87.6%	
Lambeth	91.4%	Ealing	90.1%	Westminster	87.6%	
Havering	90.7%	Havering	90.1%	Barnet	87.1%	
Ealing	90.6%	Islington	90.0%	Brent	87.0%	
Westminster	90.0%	Westminster	89.9%	Barking	85.8%	
Hackney	89.7%	Hackney	88.8%	Hounslow	85.3%	
Islington 89.4		Tower Hamlets	88.5%	Hackney	84.8%	
Brent 88.9%		Merton	88.5%	Haringey	84.7%	
Bexley 88.5%		Barnet	88.3%	Islington	83.8%	
Waltham Forest 88.4%		Bexley	88.2%	Ealing	83.4%	
Barnet	87.4%	Waltham Forest	87.6%	Lambeth	82.6%	
Hillingdon	81.0%	Hillingdon	83.8%	Hillingdon	79.0%	

#### 2014/2945







## GLA projects in receipt of EU funding since 2008 (MQ 2889/2014)

Lead	Project	Source of EU funds	Funding	Summary
GLA	GLA Co- Financing Organisation (CFO) Priority 1 Agreement	European Social Fund (ESF)	£10,000,000 (50% GLA and 50% ESF)	The CFO agreement aims to deliver the ESF Operational Programme under Priority 1 – extending employment opportunities. The GLA provide cash match funding for the ESF programme. Programme funding has been identified within the GLA's budget for both the youth and adult ESF programmes and this is reflected in the GLA's CFO Plan.
GLA	Technical Assistance for ESF Programme Support	ESF	£766, 813 (£361,813 ESF and £405,000 match)	The aim of the project is to support the management of the 2007-13 ESF Programme in London. The ESF is used to contribute towards the European Programmes Management Unit's function as the Intermediate Body to manage the 2007-13 ESF programme in London in accordance with delegated responsibilities.
GLA	City Skills Fund for London	ESF	£1,000,000 (50% GLA and 50% ESF)	The City Skills for London Technical Assistance project focuses on informing Londoners, policy makers and ESF partners about London's labour market, the key economic and social trends and new policy thinking and future ESF programme design. It provides the evidence base to support the development of the London Enterprise Panel (LEP)'s strategic role over skills and employment, which shapes the future policy and delivery architecture in the capital.
GLA	Technical Assistance for European Programmes Management Unit ERDF team	European Regional Development Fund (ERDF)	£1,919,813 (plus £1,919,813 match)	London was allocated €181 million ERDF to deliver the 2007-2013 programme. ERDF enables the GLA's European Programmes Management Unit (EPMU) to manage the implementation of the programme. Working with the Mayor of London, ERDF Local Management Committee and stakeholders, the project delivers the ERDF Operational Programme which promotes sustainable, environmentally efficient growth, capitalising on London's innovation and knowledge resources.

Export Programme   (plus £721,250   GLA match)   (plus £721,250   GLA match)   SMEs to achieve sales in new markets, create and safeguard jobs.   GLA match   SMEs to achieve sales in new markets, create and safeguard jobs.   GLA match   SMEs Solutions   ERDF		('EPMU TA 2')			
Waste Solutions	GLA	Export	ERDF	(plus £721,250	An export 'challenge' led by the Mayor and key London partners to help London SMEs to enter international markets, win new business and create jobs and growth through delivering intensive business assistance including missions and in market training. Project targets include supporting SMEs to achieve sales in new markets, create and safeguard jobs.
Energy Assistance (ELENA)  Investment Assistance (ELENA)  Investment Bank  (includes 10% GLA match funding)  Bank  GLA  European Local Energy Assistance  (plus 10% GLA match funding)  Energy Assistance  (includes 10% GLA match funding)  (includes 10% GLA match funding)  (includes 10% GLA match funding)  Decentralised Energy Project Delivery Unit (DEPDU). It supports public sector organ London to retrofit their buildings with energy conservation measures and make substicutions assings. b) RE:FIT (formerly Buildings Energy Efficiency Programme) programme management  GLA European Local European (plus 10% GLA match)  (plus 10% GLA match)  (plus 10% GLA match)  (plus 10% GLA match)	GLA		ERDF	(plus £500,000	The project delivers advice and support to London's food sector SMEs; to help them identify and implement measures that reduce costs related to the production and management of food waste – leading to significant environmental and social benefits. The businesses include restaurants, food preparation and catering facilities, business canteens, small hotels and markets. Through the measures implemented and by stimulating 'green' markets, the project is anticipated to provide significant financial and environmental benefits. Targets include: assisting businesses to improve their environmental performance; divert waste from landfill; achieve savings through the reduction of solid liquid or gaseous material.
Energy Investment (plus 10% Bank Bank (plus 10% GIA match)	GLA	Energy Assistance	Investment	(includes 10% GLA match	a) Decentralised Energy Project Delivery Unit (DEPDU). It supports public sector organisations in London to retrofit their buildings with energy conservation measures and make substantial energy
	GLA	Energy Assistance	Investment	(plus 10%	GLA RE:NEW programme: The funding will provide a three year support team to facilitate a more rapid and an increased scale of carbon reducing retrofit in the social and private residential sector.

The list below provides details of successful centrally-managed EU bids that GLA is or was involved in, either as partner or coordinator. These are funding schemes managed directly by the European Commission services in Brussels; applicants usually apply through a competitive bidding process as part of a

Europe	ean consortium with	at least one oth	her partner fro	om a different EU country.
GLA	НуТЕС	Fuel Cell Hydrogen Joint Undertaking	€480,000	The project will demonstrate fuel cell vehicles and a new refuelling station in London. Will run until August 2015.
GLA	HyFIVE	Fuel Cell Hydrogen Joint Undertaking	€583,000	The project will deploy up to 110 vehicles and 6 refuelling stations in Southern Germany, Copenhagen and London. Started in April 2014.
GLA	CELSIUS	Framework 7 R&D Programme	€500,000	District Heating and Cooling project
GLA	iCity	Competitiven ess and Innovation Framework Programme (CIP)	€380,000	To identify public services that can be developed through the proposed iCity platform. Started in January 2012.
GLA	Intervention for Pupils Excluded from School	PROGRESS	€0.5m	A randomised controlled trial to reduce delinquency and improve educational and occupational attainments. The funding covers 2013-2014.
GLA	English: The Key to Integration in London	European Integration Fund (EIF)	£1.5m	Raise the literacy and academic English levels of non-EU migrant pupils in London who have English as an Additional Language (EAL) and the English language skills of non-EU mothers. The funding covers 2014-2015
GLA	JOAQUIN	INTERREG IVB	€200,000	To support delivery of the Mayor's Clean Air Fund programme

GLA	DIVE	European Integration Fund (EIF)	•	To support development of local integration strategies and to raise public awareness to diversity and equality issues.
		Tulla (Ell )		

Please note that the list includes GLA projects, not GLA Group projects. The list does not include a) projects that were originally contracted to the London Development Agency (LDA) and were transferred to the GLA upon the LDA's closure; b) projects which the GLA has funded as an ESF Co-Financing Organisation.